

Greater Toronto Area

New Homes Monthly Market Report Data as of November 2023







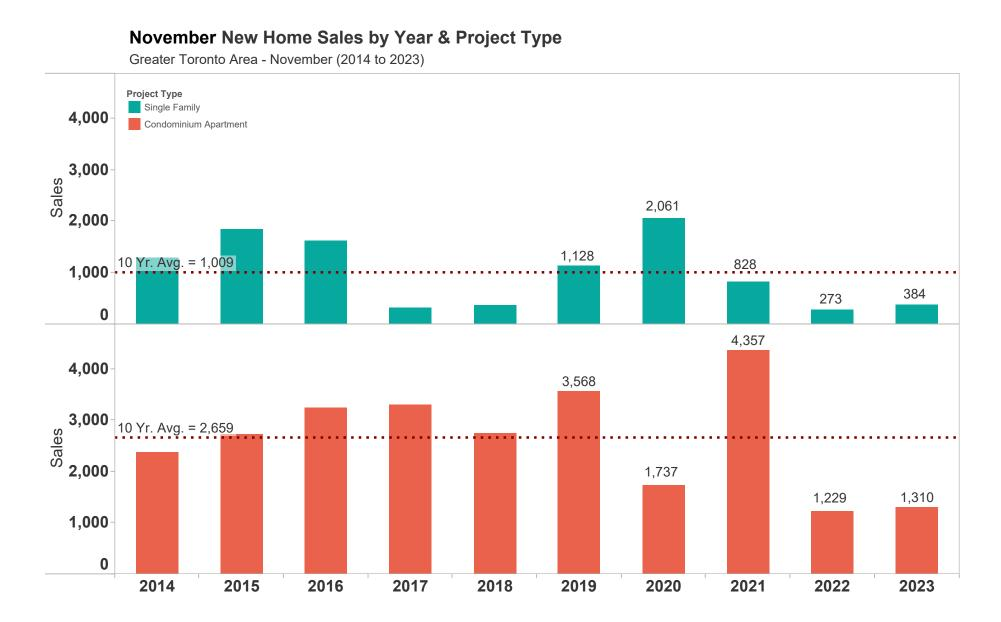
Official Source of New Home Information for:	November Sales	Year-to-Date Sales	Remaining Inventory	Benchmark Price
Family	384	5,726	3,477	\$1,594,036
Single	Up +41% from Prior Year	Up +35% from Prior Year		Down -8.5% from Prior Year
ent ent	1,310	12,852	17,283	\$1,040,295

Apart	Up +7% from Prior Year	Down -38% from Prior Year	Down -7.3% from Prior Year

TOTAL	1,694	18,578	20,760
-------	-------	--------	--------

Current Month Sales

There were 1,694 total new home sales in November 2023, with 384 Single Family sales, up +41% from November 2022 (-62% from 10yr avg) and 1,310 Condominium Apartment sales, up +7% from November 2022 (-51% from 10yr avg).

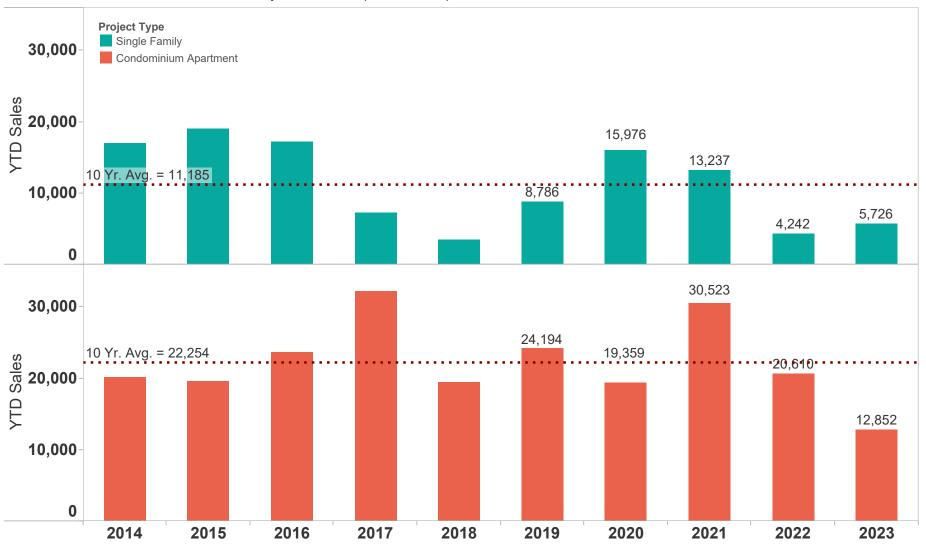


Year-to-Date Sales

Through the first eleven months of 2023, total sales were 18,578 with Single Family sales of 5,726 increasing 35% (-49% from 10yr avg) and Condominium Apartment sales of 12,852, down -38% from the previous year (-42% from 10yr avg).

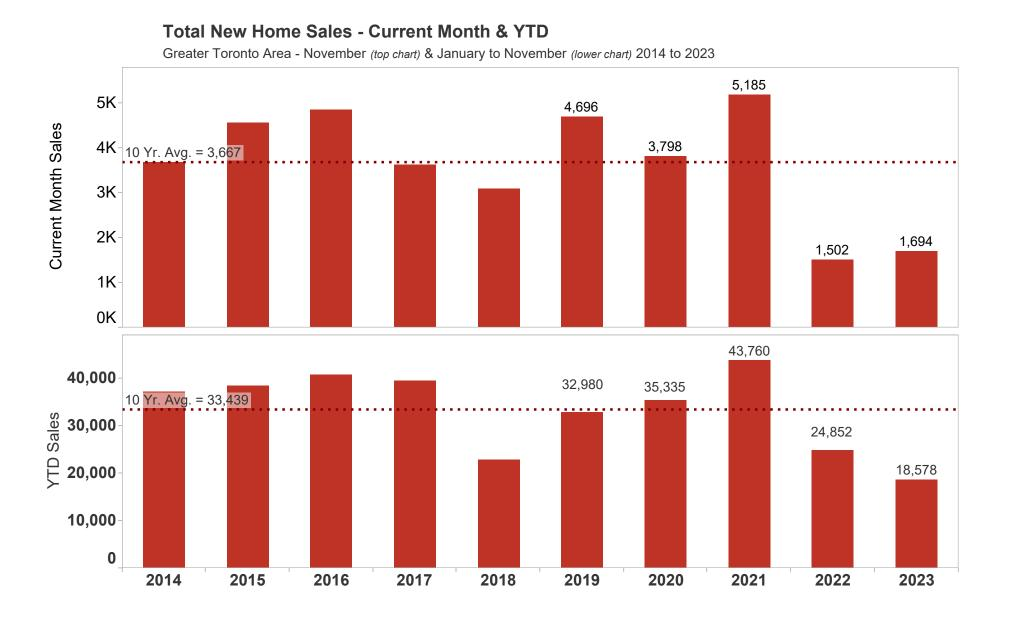
Year-to-Date New Home Sales

Greater Toronto Area - January to November (2014 to 2023)



Total New Home Sales

November 2023 Total NH sales of 1,694 were up +13% from November 2022 (-54% from 10yr avg) and Total NH sales so far in 2023 of 18,578 were down -25% from the same period in 2022 (-44% from 10yr avg).



Sales Data by Region

New Home Sales by Region

Greater Toronto Area - November 2021, November 2022, November 2023

		Condominium Apartment Single Family T							Single Family Tot			То		
Year of Pe	Durham	Halton	Peel	Toronto	York	Total	Durham	Halton	Peel	Toronto	York	Total	lotai	
2023	25	100	79	1,065	41	1,310	57	197	41	0	89	384	1,694	
2022	257	248	125	575	24	1,229	128	53	25	0	67	273	1,502	
2021	133	563	603	2,502	556	4,357	254	189	101	0	284	828	5,185	

Year-to-Date New Home Sales by Region

Greater Toronto Area - January to November (2021 to 2023)

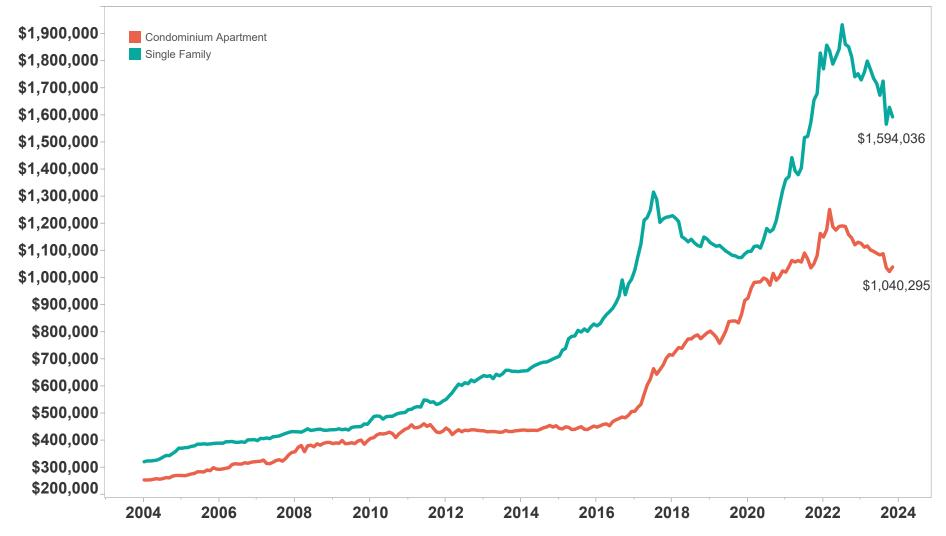
		Co	ndominiu	ım Apartme	nt		Single Family				Total		
Year of Pe	Durham	Halton	Peel	Toronto	York	Total	Durham	Halton	Peel	Toronto	York	Total	Total
2023	1,243	1,124	1,410	6,818	2,257	12,852	1,614	1,615	1,032	54	1,411	5,726	18,578
2022	1,160	2,032	3,647	12,175	1,596	20,610	1,002	999	714	172	1,355	4,242	24,852
2021	2,317	3,337	4,856	14,880	5,133	30,523	4,103	1,403	2,409	327	4,995	13,237	43,760

New Home Benchmark Price

The benchmark price was \$1,594,036 for Single Family new homes and \$1,040,295 for Condominium Apartment new homes at November 30, 2023. The benchmark measures the average asking price of available new homes excluding the extremes.

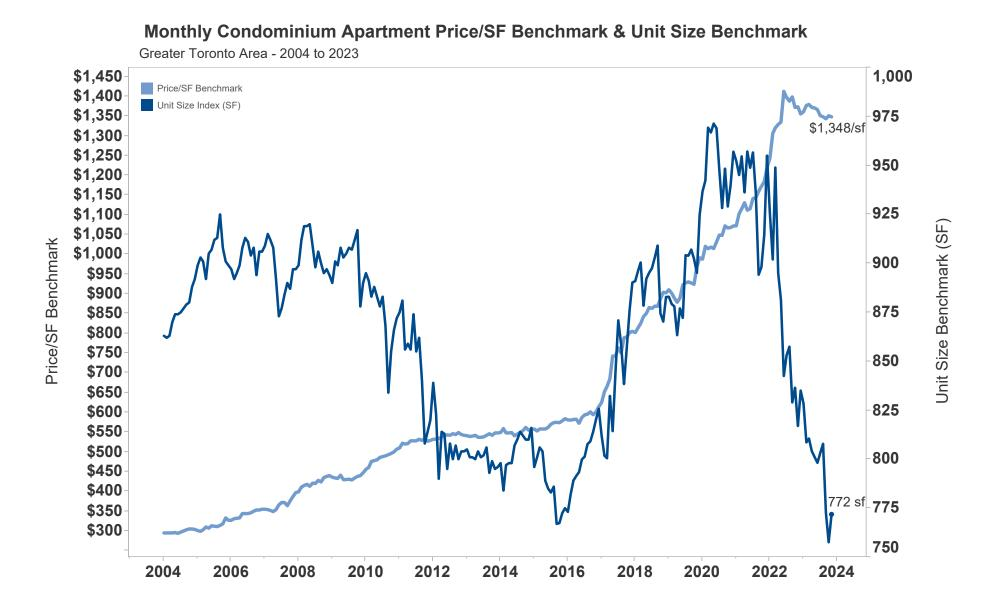
Monthly New Home Benchmark Price

Greater Toronto Area - 2004 to 2023



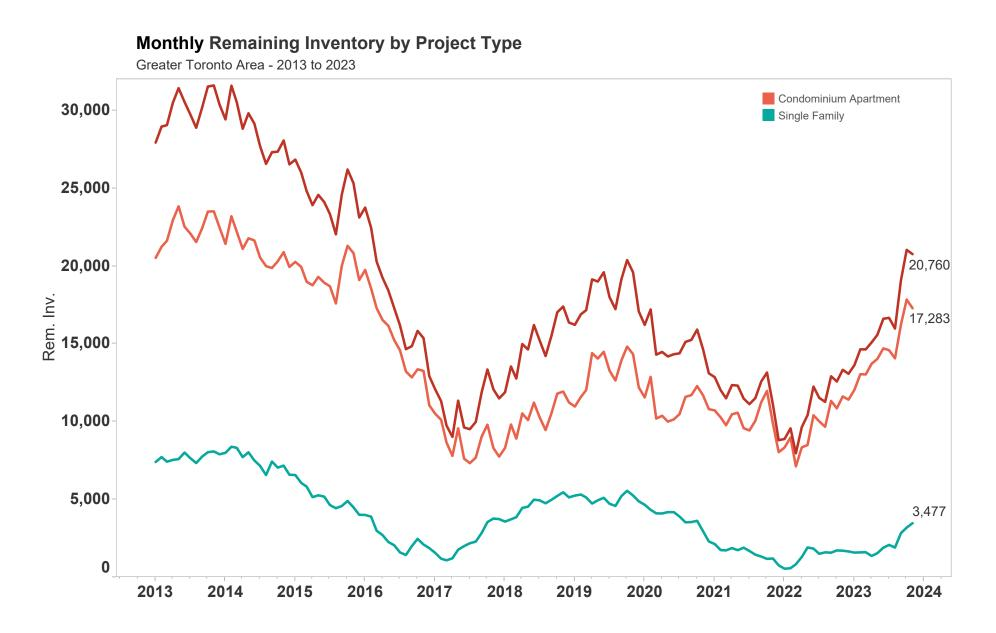
New Home Price/SF & Unit Size Benchmark

The Condominium Apartment unit size and price/sf components of the new home benchmark price were 772 sf at an average of \$1,348/sf at November 30, 2023.



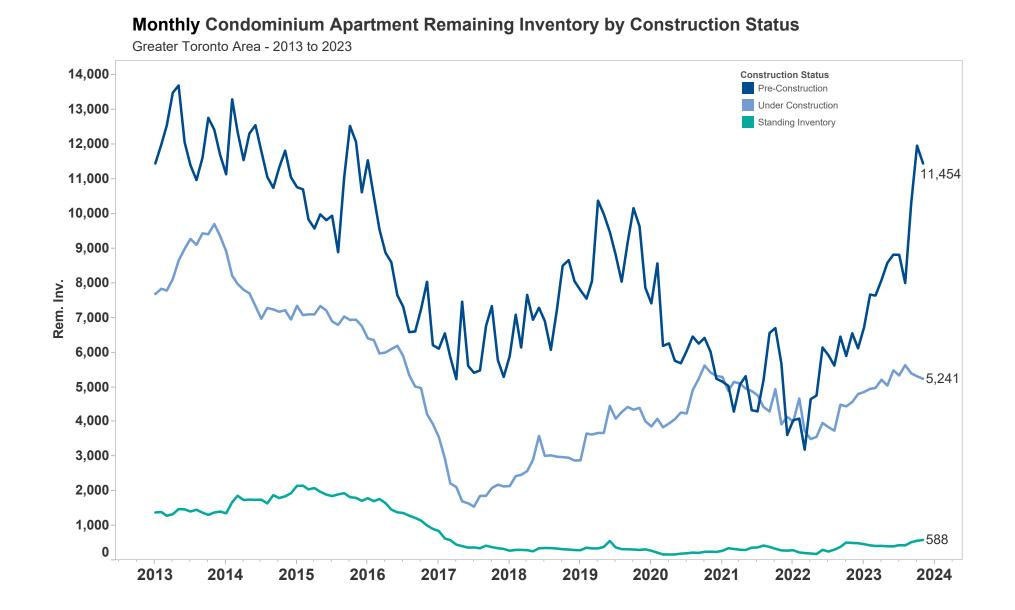
Remaining Inventory

Current total new home remaining inventory is 20,760 units comprised of 17,930 condominium apartment units and 3,102 single family lots. Remaining inventory represents all the available new home choices available to purchasers.



Condominium Apartment Remaining Inventory

Current total new home condominium apartment remaining inventory is 17,283 units comprised of 11,454 units in pre-construction projects, 5,241 units in projects currently under construction and 588 units in completed buildings.





Altus Group (TSX: AIF) is a leading provider of asset and fund intelligence for commercial real estate. We deliver our intelligence as a service to our global client base through a connected platform of industry-leading technology, advanced analytics and advisory services.

Trusted by the largest CRE leaders, our capabilities help commercial real estate investors, developers, proprietors, lenders and advisors manage risk and improve performance throughout the asset and fund lifecycle.

Altus Group is a global company headquartered in Toronto with approximately 2,700 employees across North America, EMEA and Asia Pacific.

altusgroup.com

DISCLAIMER

Altus Group Limited, makes no representation about the accuracy, completeness, or the suitability of the material represented herein for the particular purposes of any reader and such material may not be copied, or by any means without the prior written permission of Altus Group Limited. Altus Group Limited assumes no responsibility or liability without limitation for any errors or omissions ine information contained in the material represented. E&OE.

© 2023 Altus Group Limited. All rights reserved.